#### **TECHNOLOGY** INL

INVL Technology is a closed-end investment company (CEF) which invests in IT businesses. It is listed on the Nasdag Vilnius exchange. A strategy of INVL Technology is to invest in national-level European IT businesses with high globalisation potential and grow them into global players by utilizing the sales channels and intellectual capital of the managed companies.

NAME OF THE COMPANY	vate capital investment company INVL Technology
COMPANY CODE	300893533
START OF CEF ACTIVITIES	14-07-2016
PERIOD OF ACTIVITY	10 years (+ 2 years)
MANAGEMENT COMPANY	INVL Asset Management UAB

"INVL Technology directly and indirectly managed portfolio companies are classified into 3 areas of activity:



systems.

**IT SERVICES AND** SOFTWARE

group was formed by joining the areas of

IT infrastructure and IT intensive indus-

tries' solutions. Companies, operating in

this functional group provide digital trans-

formation, critical IT infrastructure archi-

tecture, installation and maintenance ser-

vices, implement large scale digitisation

projects, develop tax and local tax admin-

istration systems, e-lection management

**BUSINESS CLIMATE IMPROVEMENT AND E-GOVER-**NANCE

NRD Companies working in this area com-

bine legal, consultancy and IT skills to ad-

dress governance and economic digital in-

frastructure development challenges ef-

fectively. They develop national state-of-

art registries and provide digital and mo-

bile signature, digital platforms, digital li-

cences.



**CYBERSECURITY** 

companies provide technology consul-

ting, incident response and National Com-

puter Incident Response Teams

(CIRTs/SOCs) establishment services.

They are focused on the services to law

enforcement, national communication

regulators, CERTs, and corporate infor-

mation security departments.

Consist stand and turns and

TECHNOLOGY INL Novian UAB NRD Companies AS NRD CS UAB FINtime UAB /ilnius Lithuan Vilnius Lithuani 99 % Novian Novian Systems UAB 95.91% 1% NRD Bangladesh Ltd Dhaka, Bangladesh Zissor AS ELSIS PRO LIAR NRD Systems UAB Technologies LIAB Vilnius, Lithu Vilnius Lithuania Vilnius Lithuani orway Registe Andmevara Services OÜ Tallinn, Estonia Andmevara AS Tallinn, Estonia Etronika UAB 90 % 100 % Development Rwanda Ltd Norway Registers Development AS Sandvika, Norway Infobank 100 % 30 % Andmevara SRL Chişinău, Moldova Uganda Ltd Kampala, Uganda Norway Register Development AS Lithuanian branch Vilnius Lithuania

Note: The acquisition of Elsis Pro UAB was finalized on 22<sup>th</sup> October 2021. NRD CS UAB acquired 98% shares of NRD Bangladesh Ltd from NRD companies AS on 4<sup>th</sup> October 2021.

NET ASSET VALUE (EUR)	1	
EUR	31-12-2020	30-09-2021
NAV	33,725,239	35,264,313
NAV per share	2.7700	2.8964
KEY FIGURES OF INVL TECHNOLOGY		l
THOUSAND EUR	9 months of 2020	9 months of 202
Change in the fair value of financial assets	1,222	(877)
Dividends, interest and other incomes	127	1,422
Operating expenses	(437)	994 <sup>1</sup>
Net profit (loss)	912	1,539 <sup>1</sup>
THOUSAND EUR	31-12-2020	30-09-2021
Financial assets value	32,652	31,775
Cash and Cash equivalents	2,191	2,256
Bonds	408	_
Loans	151	-
Other assets	2	1,415
TOTAL ASSETS	35,404	35,446
Other liabilities	1,679	182
Equity	33,725	35,264
TOTAL EQUITY AND LIABILITIES	35,404	35,446
FINANCIAL ASSETS (THOUSAND EUR)		
COMPANIES	31-12-2020	30-09-2021
NRD Companies (includes Etronika UAB, NRD Systems UAB, Norway Registers Development AS and others)	7,144	6,996
Novian (includes Novian Technologies UAB, Novian Systems UAB, Andmevara Services OU, Andmevara AS, Andmevara SRL, Zissor AS)	19,740	<b>19,006</b> <sup>2</sup>
NRD CS UAB	5,535	<b>5,519</b> <sup>2</sup>
FINtime UAB	233	254
TOTAL	32,652	31,775
CHANGE IN FAIR VALUE OF FINANCIAL ASSETS, THO	US. EUR	
Opening balance (2020-12-31)		32,652
Dividends declared <sup>2</sup>		(1,415)
Revaluation (excluding effect of dividends)		538
<b>OPENING BALANCE</b> (2021-09-30)	31,775	

<sup>2.</sup> During the year of 2021 the following companies have declared dividends: Novian UAB – 915 thousand and NRD CS UAB - 500 thousand. On 30 September 2021 there were 1.415 thousand of receivable dividends.

**RESULTS FOR 9 MONTHS OF 2021** 

TECHNOLOGY INNL |

# THE RESULTS OF INVL TECHNOLOGY PORTFOLIO COMPANIES FOR 9 MONTHS OF 2021

NRD Companies is a global information technology and consulting group of companies specialized in governance and economic digital infrastructure development.

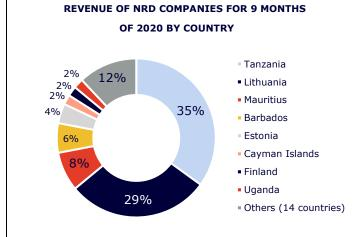
### **KEY PROFIT (LOSS) ITEMS, THOUSAND EUR<sup>3</sup>**

	NRD Companies									
			NRD	AS <sup>4</sup>	NRD Syste	ems, UAB <sup>4</sup>	Etronika, UAB <sup>4</sup>			
	9 months of 2020	9 months of 2021	9 months of 2020	9 months of 2021	9 months of 2020	9 months of 2021	9 months of 2020	9 months of 2021		
Revenue	5,465	4,859	3,435	2,668	1,804	1,747	1,513	1,347		
Gross profit	1,937	1,735	884	882	665	480	493	559		
EBITDA	622	110	252	31	272	(55)	107	134		
EBIT	420	(91)	248	26	191	(133)	19	46		
Net Profit (Loss)	299	(171)	201	(31)	146	(153)	(11)	39		

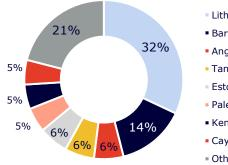
### **KEY BALANCE SHEET ITEMS, THOUSAND EUR<sup>3</sup>**

		NRD Companies									
			NRD	AS <sup>4</sup>	NRD Syste	ems, UAB <sup>4</sup>	Etronika, UAB <sup>4</sup>				
	31-12-2020	30-09-2021	31-12-2020	30-09-2021	31-12-2020	30-09-2021	31-12-2020	30-09-2021			
Tangible assets	259	149	9	6	142	67	106	75			
Intangible assets	220	116	14	15	1	1	171	95			
Other non-current assets	343	425	307	393	14	14	23	18			
Current assets	6,293	5,870	4,107	3,635	2,075	2,071	1,175	1,327			
of which cash	927	766	67	166	534	145	218	267			
Total assets	7,115	6,560	4,437	4,049	2,232	2,153	1,475	1,515			
Equity	1,635	1,485	701	697	369	215	602	640			
Non-current liabilities	558	876	-	-	215	480	338	318			
Of which financial debt	277	620	-	-	215	480	62	63			
Current liabilities	4,922	4,199	3,736	3,352	1,648	1,458	535	557			
of which financial debt	782	632	490	303	244	867	48	212			
Total liabilities and equity	7,115	6,560	4,437	4,049	2,232	2,153	1,475	1,515			

<sup>3</sup>Unaudited consolidated results of NRD Companies are presented. <sup>4</sup>The results of Etronika UAB and NRD Systems UAB and NRD AS are included into results of NRD Companies. The annual standalone financial statements for 2020 of these entities are audited.



# **REVENUE OF NRD COMPANIES FOR 9 MONTHS** OF 2021 BY COUNTRY





- Barbados
- Anguilla
- Tanzania
- Estonia
- Palestine
- Kenya
- Cayman Islands
- Others (16 countries)

## **RESULTS FOR 9 MONTHS OF 2021**

Novian is a group of IT services and software companies, helping public and private sector companies to digitize and increase efficiency of their services, optimise their IT resources and ensure their critical IT availability at all times.

### **KEY PROFIT (LOSS) ITEMS, THOUSAND EUR**

INL


**TECHNOLOGY** 

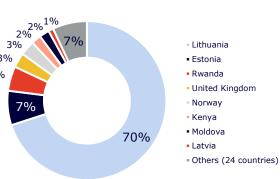
		Novian <sup>5</sup>										
		Technologies area					Sof	tware se	Media monitoring and digitization area			
			Novian Technologies, UAB		ologies, Servic		Novian Systems, UAB		Andmevara AS		Zis	sor AS
	9 months of 2020	9 months of 2021	9 months of 2020	9 months of 2021	9 months of 2020	9 months of 2021	9 months of 2020	9 months of 2021	9 months of 2020		9 months of 2020	9 months of 2021
Revenue	17,372	14,630	13,221	10,193	480	619	2,543	2,623	603	514	525	682
Gross profit	4,138	3,866	2,135	1,871	480	586	901	608	139	280	483	522
EBITDA	1,480	949	1,364	909	28	90	262	91	(198)	32	106	109
EBIT	876	476	932	599	15	83	165	(17)	(245)	(13)	92	107
Net Profit (Loss)	760	182	882	369	0	65	154	(3)	(284)	(69)	91	107

## **KEY BALANCE SHEET ITEMS, THOUSAND EUR**

	Novian <sup>5</sup>											
				Technologies area Software services area								
			Techno	ovian Andmevara Ser- ologies, vices OU/ JAB Andmevara SRL <sup>6</sup>		Novian Systems, UAB		Andmevara AS		Zissor AS		
	31-12- 2020	30-09- 2021	31-12- 2020	30-09- 2021	31-12- 2020	30-09- 2021	31-12- 2020	30-09- 2021	31-12- 2020	30-09- 2021	31-12-2020	30-09-2021
Tangible assets	1,006	668	611	383	19	18	233	162	138	93	3	9
Intangible assets	1,969	1,922	62	37	3	2	1,902	1,883	1	-	-	-
Other non-current assets	711	461	512	342	-	-	151	92	-	-	104	108
Current assets	9,820	10,685	7,021	6,077	134	274	2,491	3,037	248	246	426	363
of which cash	2,344	539	1,323	217	37	18	496	107	21	10	274	179
Total assets	13,506	13,736	8,206	6,839	156	294	4,777	5,174	387	339	533	480
Equity	5,836	5,119	3,365	2,232	(19)	48	2,892	2,889	(592)	(661)	365	389
Non-current liabilities	751	683	175	154	-	-	450	415	86	86	40	28
Of which financial debt	360	348	147	147	-	-	87	87	86	86	40	28
Current liabilities	6,919	7,934	4,666	4,453	175	246	1,435	1,870	893	914	128	63
of which financial debt	1,042	886	209	45	50	64	495	573	729	797	-	-
Total liabilities and equity	13,506	13,736	8,206	6,839	156	294	4,777	5,174	387	339	533	480

<sup>5</sup>Presented unaudited aggregated Novian group results. The value of investments in subsidiaries was eliminated by aggregating balance sheet items, income of dividends was eliminated by aggregating Net profit (loss). The annual standalone financial statements for 2020 of Novian Technologies UAB, Novian Systems UAB and Zissor AS are audited. <sup>7</sup>Represents results of Andmevara Services OU and Andmevara SRL. <sup>7</sup>Acena UAB was merged into Novian systems UAB on 31 December 2020. Aggregated Profit (loss) statement are presented for 2020.





**NRD Cyber Security (NRD CS)** NRD Cyber Security (NRD CS) establishes cybersecurity capacity and enhances cyber resilience to nations and organizations. The company specializes in the establishment and modernization of cybersecurity teams (CSIRTs) and security operations centers (SOCs) as well as cyber threat intelligence and managed security services.

### **KEY PROFIT (LOSS) ITEMS, THOUSAND EUR<sup>8</sup>**

INL TECHNOLOGY

	NRD CS, UAB					
	9 months of 2020	9 months of 2021				
Revenue	1,781	3,161				
Gross profit	988	1,576				
EBITDA	269	636				
EBIT	130	499				
Net Profit (Loss)	128	484				

### **KEY BALANCE SHEET ITEMS, THOUSAND EUR<sup>8</sup>**

	NRD CS, UAB				
	31-12-2020	30-09-2021			
Tangible assets	181	117			
Intangible assets	46	12			
Other non-current assets	140	145			
Current assets	2,079	3,525			
of which cash	654	875			
Total assets	2,446	3,799			
Equity	1,390	1 374			
Non-current liabilities	57	84			
Of which financial debt	57	57			
Current liabilities	999	2,341			
of which financial debt	44	11			
Total liabilities and equity	2,446	3,799			

 $^{8}$  Financial statements for the year ended 31 Dec 2020 are audited.

